

Long Beach, CA 90808 Tel. 310-900-1000 Fax. 310-900-1077 www.turboairinc.com

Project:		
Model #:		
Item #:		
Available W/H:		Qty:
Approval:		
AIA#:	SIS #:	
CSI Section 11400		

# Glass Half Door Heated Cabinet

Reach-In PRO Series

### \_\_\_ FEATURES & BENEFITS =\_\_

### ■ Digital temperature control & monitor system

- Keeps food products safe by maintaining constant temperatures
- Alarm beeps when doors are not sealed
- · Early warning alarm program detects issues before malfunction occurs
- · Digital display allows for easy monitoring
- · Sensitive touch display

#### Ducted fan air distribution system

Maintains temperature within the food zone

#### On/Off switch

ON/OFF switch is located on control panel

#### All stainless steel cabinet construction

The PRO series model boasts a stainless steel interior and a 22 gauge stainless steel exterior (galvanized steel top, bottom). It guarantees the utmost in cleanliness and long product life. The PRO series model adds a touch of style to the most refined setting.

#### ■ Sturdy, clean stainless steel shelving

Shelves are the most important part of cleanliness as they come in direct contact with food. After a while, PVC coated wire shelves may peel, rust and lead to unsanitary conditions. Only the Turbo Air PRO series uniquely provides stainless steel shelving.

#### LED interior lighting


Includes a U.S. patented dimming option, exclusively from Turbo Air. This feature reduces energy consumption by 3~5%.

#### ■ High-density polyurethane insulation

The entire cabinet structure and solid doors are foamed-in-place using high density, CFC free polyurethane insulation.

- Half length glass doors with locks
- Self-closing doors with stay open feature at 120
- Heated cabinet holds 140°F ~ 180°F for the best in food preservation
- Lifetime guaranteed heavy duty hinges and handles

• PRO-26-2H-G: Right hinged, 115V • PRO-26-2H-G-L: Left hinged, 115V • PRO-26-2H2-G: Right hinged, 208V • PRO-26-2H2-G-L: Left hinged, 208V



Model : PRO-26-2H-G(-L)

PRO-26-2H2-G(-L)














(unit: inch)

# Glass Half Door Heated Cabinet

# Model: PRO-26-2H-G(-L) PRO-26-2H2-G(-L)

ELECTRICAL DATA	PRO-26-2H-G(-L)	PRO-26-2H2-G(-L)	
Voltage	115/60/1	208/115/60/1	
Plug Type	NEMA 5-15P	NEMA L14-20P	
Full Load Amperes	13.5	7.5	
Wattage (W)	1550	1550	
Cord Length (ft.)	8	8	
DIMENSIONAL DATA			
# of Doors	2	2	
# of Racks Accepted	1	1	
Net Capacity (cu. ft.)	26	26	
Ext. Length Overall (in.)	283/4 (730mm)	283/4 (730mm)	
Ext. Depth Overall (in.)*	337/8 (860mm)	337/8 (860mm)	
Ext. Height Overall (in.)†	78 (1982mm)	78 (1982mm)	
Int. Length Overall (in.)	22 (559mm)	22 (559mm)	
Int. Depth Overall (in.)	275/8 (702mm)	275/8 (702mm)	
Int. Height Overall (in.)	583/4 (1493mm)	583/4 (1493mm)	
# of Shelves	3	3	
Shelf Size (L x D) (in.)	231/2 x 263/8	231/2 x 263/8	
Net Weight (lbs.)	275	275	
Gross Weight (lbs.)	320	320	

Design and specifications subject to change without notice.

Actual shipping weight may differ due to extra packing materials for product protection.

† Height does not include 5" for caster height.

#### ■ WARRANTY: 3 Year Parts and Labor Warranty

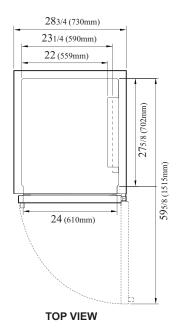
#### STANDARD FEATURES

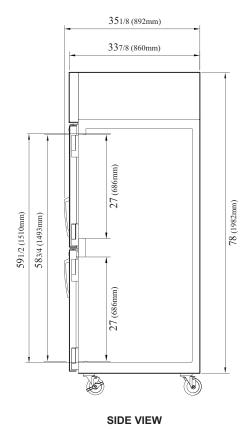
- Door locks
- · 4" dia. swivel casters with locks on the front set
- Easy replaceable one piece magnetic door gaskets
- · Solid and sturdy grille design

#### OPTIONAL ACCESSORIES

- 5" caster, 1/2" diameter & 13 TPI: M726500100 (non-brake), M726500200 (w/ brake)
- 4.7" leveling seismic leg (1/2", 13 TPI): 30221M0500
- 6" stainless steel leg: 30221M0600
- Additional stainless steel shelf: H26R901680
- Half door bun tray rack: TSP-2224 (each holds up to six 18"L x 26"D sheet pans- sold separately)
- Tray slides kits: TS1-N1(#1), TS1-N4(#4), TS1-UN(Universal), TS1-N1 HALF, TS1-N4 HALF, TS1-UN HALF
- (1) Pair of #1 Tray Slides: H26R104460
- (1) Pair of Universal Tray Slides: H26R104470

## **PLAN VIEW**





Ver.20230126









ENERGY STAR® Qualified

■ **Turbo Air**: 800-627-0032 ■ **GK**: 800-500-3519

■ Warranty: 800-381-7770 ■ AC: 888-900-1002









<sup>\*</sup> Depth does not include 1-1/4" for door handles