

Long Beach, CA 90808 Tel. 310-900-1000 Fax. 310-900-1077 www.turboairinc.com

| Project: | | |
|-------------------|--------|------|
| Model #: | | |
| Item #: | | |
| Available W/H: | | Qty: |
| Approval: | | |
| AIA#: | SIS #: | |
| CSI Section 11400 | | |

Model: PRO-26H-G-RT(-L)

PRO-26H2-G-RT(-L)

Roll-Thru Glass door Heated Cabinet

Roll-Thru PRO Series

___ FEATURES & BENEFITS =__

■ Digital temperature control & monitor system

- Keeps food products safe by maintaining constant temperatures
- · Alarm beeps when doors are not sealed
- Early warning alarm program detects issues before malfunction occurs
- · Digital display allows for easy monitoring
- · Sensitive touch display

Ducted fan air distribution system

Maintains temperature within the food zone

On/Off switch

ON/OFF switch is located on control panel

All stainless steel cabinet construction

The PRO series model boasts a stainless steel interior and a 22 gauge stainless steel exterior (galvanized steel top, bottom). It guarantees the utmost in cleanliness and long product life. The PRO series model adds a touch of style to the most refined setting.

High-density polyurethane insulation

The entire cabinet structure and solid doors are foamed-in-place using high density, CFC free polyurethane insulation.

LED interior lighting

Includes a U.S. patented dimming option, exclusively from Turbo Air. This feature reduces energy consumption by 3~5%.

- Full length stainless steel solid doors with glass window
- Self-closing doors with stay open feature at 120 degrees
- Heated cabinet holds 140°F ~ 180°F for the best in food preservation
- Lifetime guaranteed heavy duty hinges and handles

• PRO-26H-G-RT: Right hinged, 115V • PRO-26H-G-RT-L: Left hinged, 115V • PRO-26H2-G-RT: Right hinged, 208V • PRO-26H2-G-RT-L: Left hinged, 208V

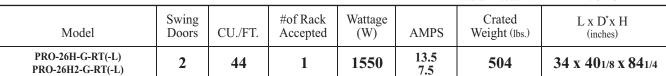












(unit: inch)

Roll-Thru Glass door Heated Cabinet

Model: PRO-26H-G-RT(-L) PRO-26H2-G-RT(-L)

| ELECTRICAL DATA | PRO-26H-G-RT(-L) | PRO-26H2-G-RT(-L) | |
|---|------------------|-------------------|--|
| Voltage | 115/60/1 | 208/115/60/1 | |
| Plug Type | NEMA 5-15P | NEMA L14-20P | |
| Full Load Amperes | 13.5 | 7.5 | |
| Wattage (W) | 1550 | 1550 | |
| Cord Length (ft.) | 8 | 8 | |
| DIMENSIONAL DATA | | | |
| # of Doors | 2 | 2 | |
| # of Racks Accepted (Size (L x D x H) (in)) | 1 (27 x 29 x 66) | 1 (27 x 29 x 66) | |
| Net Capacity (cu. ft.) | 44 | 44 | |
| Ext. Length Overall (in.) | 34 (865mm) | 34 (865mm) | |
| Ext. Depth Overall (in.)* | 401/8 (1020mm) | 401/8 (1020mm) | |
| Ext. Height Overall (in.) | 841/4 (2140mm) | 841/4 (2140mm) | |
| Int. Length Overall (in.) | 275/8 (701mm) | 275/8 (701mm) | |
| Int. Depth Overall (in.) | 311/2 (800mm) | 311/2 (800mm) | |
| Int. Height Overall (in.) | 667/8 (1699mm) | 667/8 (1699mm) | |
| Net Weight (lbs.) | 459 | 459 | |
| Gross Weight (lbs.) | 504 | 504 | |

Design and specifications subject to change without notice.

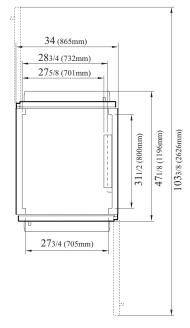
Actual shipping weight may differ due to extra packing materials for product protection.

■ WARRANTY: 3 Year Parts and Labor Warranty

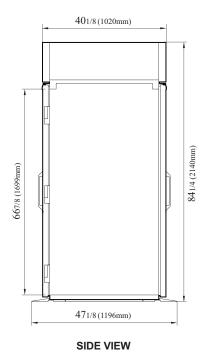
STANDARD FEATURES

- Door locks
- · Solid and sturdy grille design
- · Heavy duty stainless steel ramp

PLAN VIEW



TOP VIEW



Ver.20230126











■ **Turbo Air**: 800-627-0032 ■ Warranty: 800-381-7770 ■ **GK**: 800-500-3519 ■ **AC**: 888-900-1002









^{*} Depth does not include 2-5/8" for door handles. Depth does not include 6-7/8" for ramps.