

Long Beach, CA 90808 Tel. 310-900-1000 Fax. 310-900-1077 www.turboairinc.com

Project:		
Model #:		
Item #:		
Available W/H:		Qty:
Approval:		
AIA#:	SIS #:	
CSI Section 11400		

Model: PRO-26H-RI(-L)

Roll-In Solid Door Heated Cabinet

Roll-In PRO Series

PRO-26H2-RI(-L)

___ FEATURES & BENEFITS =__

■ Digital temperature control & monitor system

- Keeps food products safe by maintaining constant temperatures
- Alarm beeps when doors are not sealed
- Early warning alarm program detects issues before malfunction occurs
- · Digital display allows for easy monitoring
- · Sensitive touch display

Ducted fan air distribution system

Maintains temperature within the food zone

On/Off switch

ON/OFF switch is located on control panel

All stainless steel cabinet construction

The PRO series model boasts a stainless steel interior and a 22 gauge stainless steel exterior (galvanized steel top, bottom). It guarantees the utmost in cleanliness and long product life. The PRO series model adds a touch of style to the most refined setting.

LED interior lighting

High-density polyurethane insulation

The entire cabinet structure and solid doors are foamed-in-place using high density, CFC free polyurethane insulation.

- Full length stainless steel solid doors with locks
- Self-closing doors with stay open feature at 120 degrees
- Heated cabinet holds 140°F ~ 180°F for the best in food preservation
- Lifetime guaranteed heavy duty hinges and handles

• PRO-26H-RI: Right hinged, 115V • PRO-26H-RI-L: Left hinged, 115V • PRO-26H2-RI: Right hinged, 208V • PRO-26H2-RI-L: Left hinged, 208V

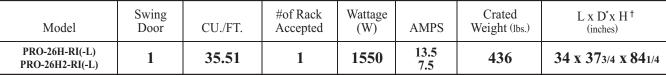












(unit: inch)

Model: PRO-26H-RI(-L) PRO-26H2-RI(-L)

ELECTRICAL DATA	PRO-26H-RI(-L)	PRO-26H2-RI(-L)	
Voltage	115/60/1	208/115/60/1	
Plug Type	NEMA 5-15P	○ NEMA L14-20P	
Full Load Amperes	13.5	7.5	
Wattage (W)	1550	1550	
Cord Length (ft.)	8	8	
DIMENSIONAL DATA			
# of Doors	1	1	
# of Rack Accepted (Size (L x D x H) (in.))	1 (27 x 29 x 66)	1 (27 x 29 x 66)	
Net Capacity (cu. ft.)	35.51	35.51	
Ext. Length Overall (in.)	34 (865mm)	34 (865mm)	
Ext. Depth Overall (in.)	373/4 (960mm)	373/4 (960mm)	
Ext. Height Overall (in.)*	841/4 (2140mm)	841/4 (2140mm)	
Int. Length Overall (in.)	273/8 (694mm)	273/8 (694mm)	
Int. Depth Overall (in.)	311/2 (800mm)	311/2 (800mm)	
Int. Height Overall (in.)	667/8 (1699mm)	667/8 (1699mm)	
Net Weight (lbs.)	391	391	
Gross Weight (lbs.)	436	436	

Design and specifications subject to change without notice.

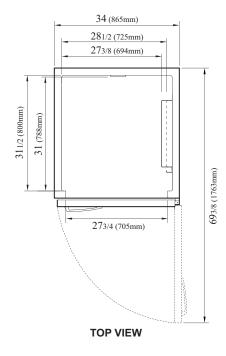
Actual shipping weight may differ due to extra packing materials for product protection.

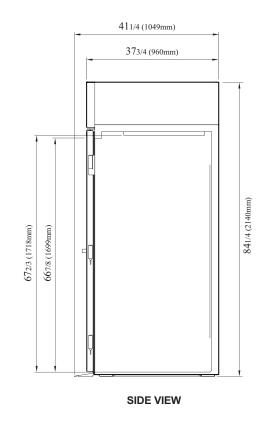
■ WARRANTY: 3 Year Parts and Labor Warranty

STANDARD FEATURES

- Door locks
- · Solid and sturdy grille design
- · Heavy duty stainless steel ramp

PLAN VIEW





Ver.20230126











ENERGY STAR® Qualified

■ **Turbo Air**: 800-627-0032 ■ Warranty: 800-381-7770

■ **GK**: 800-500-3519 ■ **AC**: 888-900-1002









^{*} Depth does not include 1-1/4" for door handles. Depth does not include 3-1/2" for ramp.